




**WARDROBES & MORE** 





### **OPENABLEWARDROBE**

Openable Wardrobe Doors Work Well In A Lot Of Places, Particularly When Designing Compositions With Corners. Furthermore, They Are Favored In Areas With Greater Openness. Enabling The Doors To Be Fully Opened By You.





# ARMOIRE 25MM SERIES WITH AIR HINGES


- Openable wardrobe profile I Door Weight capacity maximum 25 kg.
- Door Size maximum H 2800mm x W 500mm for Air Hinges.
- 2 Type of Profile handles available.
- Handle profile available in Left & Right option
- 1200mm in built Handle with Profile.
- Door frame profile suitable for 5mm glass.



# HINGED 25MM SERIES WITH HYDRAULIC HINGES

- Openable wardrobe profile I Door Weight capacity maximum 25 kg.
- Door Size maximum H 2900mm x W 500mm for Auto Hinges.
- 2 Type of Profile handles available.
- Handle profile available in Left & Right option
- 1200mm in built Handle with Profile.
- Door frame profile suitable for 5mm glass.





# OPUS 21 MM SERIES APPLIED WITH HYDRAULIC HINGES

- Openable wardrobe profile I Door Weight capacity maximum 25 kg
- Door Size maximum H 2900mm x W 500mm for Auto Hinges.
- 1200mm in built Handle with Profile
- Handle profile available in Left & Right option
- Door frame profile suitable for 5mm glass.





# IRIS 52 MM SERIES APPLIED WITH HYDRAULIC HINGES

- Openable wardrobe profile I Door Size maximum 2800mm
- Handle profile available in Left & Right option
- Door frame profile suitable for 4/5 mm glass
- Aluminum sticking style shutter Profile





# **KYLE** 45 MM SERIES APPLIED WITH HYDRAULIC HINGES

- Openable wardrobe profile I Door Size maximum 2800mm
- Handle profile available in full size
- Door frame profile suitable for 4mm glass
- Aluminum style shutter Profile






# **VERVE** 21 MM SERIES APPLIED WITH HYDRAULIC HINGES

- Openable wardrobe profile I Door on Auto Hinges
- Profile available with in built handle
- 200mm in built Handle with Profile | 1200mm in built Handle with Profile
- Door frame profile suitable for 4 mm glass



# **SLIDING WARDROBE**

Sliding Wardrobe Work Well In A Lot Of Places, Particularly When Designing Compositions With Corners. Furthermore, They Are Favored In Areas With Greater. Enabling The Doors To Be Fully Slided By You.



# CRONO SLIDING WARDROBE

- Door Weight capacity Maximum 60 kg | Two way soft close
- Profile Length available 3000 mm I 130 mm Handle.
- Can use 5 mm glass | Available in Two Door & Three Door.






# IN-LINE ENHANCED AUTOMATION

- Automatic Coplanar sliding system with remote. Manual Coplanar sliding system.
- Applicable for Wooden Door & Aluminum Frame Door.
- Door Weight capacity maximum 50 kg | Door Height 600-2800mm.
- Door Width 900/1000/1200/1400/1500 mm.
- Cabinet Width 2400 mm.
- Can use 5 mm glass I Wooden door thickness 18-50mm.






# EVA SLIDE N FOLD SLIDING FOLDING

- Door Weight capacity maximum 30 kg per Door
- Sliding Folding without Bottom Track
- Profile Length available 3000 mm I Track Length available 2000mm
- $\bullet\,1200mm$  in built Handle with Profile I Can use 5~mm glass



# **SLIDO**

- Door Weight capacity maximum 80 kg
- Two way soft close
- Can use 4/6mm glass, 10 mm wooden panel
- Profile Length available 2400 & 3600mm I Handle Height available 2750 & 3000mm
- Profile available for U shape & L shape sliding wardrobes
- This system provide wild possibilities of practical arrangements in home.
- Our product range can be use in Freestanding Wardrobe, Walk in Closet.



# **WAVE**

- Door Weight capacity maximum 80 kg
- Two way soft close
- Can use 4/6mm glass, 10 mm wooden panel
- Profile Length available 2400 & 3600mm I Handle Height available 2750 & 3000mm
- Profile available for U shape & L shape sliding wardrobes
- This system provide wild possibilities of practical arrangements in home.
- Our product range can be use in Freestanding Wardrobe, Walk in Closet.






# **SLIM-LINE** ENHANCED AUTOMATION


- Door Weight capacity maximum 80 kg
- Two way soft close
- Available with Lock option
- Can use 8 mm glass.
- Profile Length available 3600mm
- This system provide wild possibilities of practical arrangements in home.





# CUBE SERIES

- Door are equipped with soft close mechanism on both sides.
- Doors can be sized as per client requirements.
- Choice of surface & type of glass can be customized as per Client requirements.
- Glass thickness : 5-6 mm.



## **SLAB** 36 MM SHELF

• Aluminium glass shelf with LED for wardrobe & cupboard, it can be fabricated as per required space.





WARDROBE STORAGE SOLUTION







#### **DESIGN CONCEPT**



SAME STYLE Minimalist light luxury runs through the hardware design of the whole house, coordinated aesthetic style, realized the aesthetic improvement of the whole home collocation.



SAME COLOR Keep the same color system for different hardware accessories in the whole house, the same color rate is over 95%, meet the detailed requirement of high-end home furnishing.



SAME QUALITY The whole house hardware is manufactured by PRISM GLASS 4.0 production base, the factory is digitized & automated. The production line is delivered with high standard & 7 level of quality inspection to control product consistency.



SAME BRAND The whole house hardware does not need to be pieced together, PRISM GLASS full system products are self- developed & self-produced, multicategory one-stop worry- free support.

#### PRISM GLASS DESIGN

PRISM GLASS is based on the design philosophy of "Less is more", & with a complete home product system, exquisite craftmanship details & global highend aesthetic it has launched the "Four-Same" concept to integrate whole house hardware into a minimalist & luxurious paradigm, meeting the needs of high-end custom homes.







#### SOFT-CLOTH TROUSERS RACK

The pants rack can be moved to adjust the spacing, so that the pants are stored in a more reasonable way, neat & orderly, not easy to fold.






# GLASS BASKET

#### THREE-LAYERS GLASS BASKET

Metallic texture match toughened glass, demonstrate a taste for life. Abundant storage, well-organized, surprise you at every opening. You can get what you want conveniently.





#### SOFT-CLOTH DECORATIONS SHELF

The best way to treasure beloved items is to collect them in a style & tasteful manner, Exclusive storage box for decoration, be clear at a glance, collect your beauty meticulously.





# SOFT-CLOSE LIFTABLE HANGER

(Load-bearing adjustable)


Liftable hanger, make the best use of higher sapce wardrobes, convenient to fetch clothes











SOFT-CLOSE TOP-INSTALL CLOTHES RACK



SOFT-CLOSE TOP-INSTALL TROUSER RACK






# ROTATABLE MULTI-LAYER SHOES RACK

360° rotation, convenient for accessing shoes from the front. Staggered layering design, can increase storage space by 80%.

# 360° ROTATABLE MULTI-LAYER SHOES RACK

Exclusive wardrobe shoes rack, stratifies design, allows shoes to be presented like work of art, clear at a glance, & elevates the mood of dressing up.







# MULTI-ANGLE ROTATION & PUSH-PUL

- Multi-angle rotation and push-pull
   The hidden multi-angle rotating push-pull fitting mirror can be used at any time and saves space.
- Aviation grade aluminum alloy frame
  Aviation-grade all-aluminum alloy frame design, lightweight, durable and not easily deformed.
- High-definition float silver mirror stereoscopic imaging
   High-definition float silver mirror, clear mirror surface, high fidelity and no deformation; double-layer bottom film will not rust or spot.
- Safety explosion-proof film is scratch-proof and splash-proof
   The back is covered with explosion-proof film, which is scratch-proof and splash-proof, protecting the safety of your family.
- Hidden rotating track
   Hidden rotating track, no lag when rotating, pushing and pulling, smooth and silent, and effortless one-handed operation.



# HIGH-END CLOTHES RAIL COVERED WITH LIGHTING




CLOTHES RAIL/HOLDER FOR CLOTH RAIL



Luxury fashion design, to add a beautiful life. Humanized anti-slip pad so that clothes in order to put, prevent sliding, so that life in perfect order.







# WISDOM CONVENIENCE

#### TOUCH-SCREEN SMART CODE CASE

Hidden in the safe closet, intelligent protection, high safety factor, protect your precious items. Quality security, as your personal butler

#### TOUCH-SCREEN SMART CODE CASE

Safety touch-screen password switch, safety index is high, so that the ease os life is greatly improved, to give you more intimate protection.





# WATCH WINDER

(Leather wardrobe Accessories)

Watch winder with changeable colour LED light for automatic watches with safe box with 3 leather drawers.





23/J, Laxmi Industrial Estate, New Link Road, Andheri (West), Mumbai - 400053, INDIA.

info@prismglass.in | www.prismglass.in